

ViCare Accessible Close Coupled Toilet

Product Image



Product Details

Code: 4620C11
Brand: Villeroy & Boch

Range: ViCare
Warranty: 10 Years*
Product Width: 360 mm
Product Depth: 710 mm
WELS: 4 Star

4.5L/full flush 3L/half flush

Additional Features

Required Product

Recommended Products

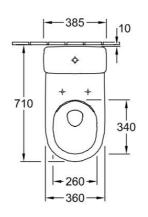
Additional Notes

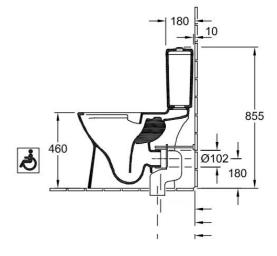
- DirectFlush
- Accessible standard seat and cover (not soft close).

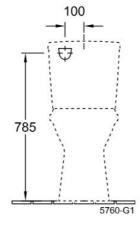
Installation Instructions

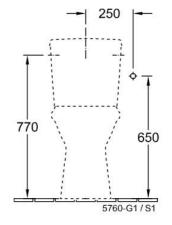
Included cistern can be installed as rear entry or left/right side entry (suitable for retrofit).

Technical Specification









Rear Entry Cistern Set Out

Left Or Right Side Entry Cistern Set Out

